Preliminary study on Preparation and Characterization of Ceramic Membrane for Water and Wastewater Filtration

Asma Syafawati AHMAD SAIBI^a and Mohd Al Amin MUHAMAD NOR^{b*}

School of Fundamental Sciences, Universiti Malaysia Terengganu, 21030, Kuala Terengganu, Malaysia.

^aasmasyafawati@yahoo.com, ^{b*}al_amin@umt.edu.my

ABSTRACT. Ceramic membranes are widely used in filtration as it was high chemical resistant, able to withstand high temperature and pressure, and has long life span. In this study, multilayer ceramic membrane (MLCM) was produced in three layers using titanium dioxide (TiO₂), alumina and porous porcelain as top, intermediate and support layer, respectively. The thickness of top layer was vary by using different concentration/amount of TiO₂ ranging from 6 to 12 wt.%. Interlayer of MLCM was observed by using SEM while density and porosity was measured using Archimedes principle. Physical observation on samples shows a good formation of multilayer membrane without formation of cracks. SEM micrograph revealed that higher concentration of TiO₂ produce thicker top layer which is decrease in pore sizes. Density was increased while porosity was decrease with increment of TiO₂ concentration. As a conclusion, multilayer ceramic membrane without any cracks was successfully produced and greatly potential to be used for water and wastewater filtration.

Keywords: Ceramic membrane, Multilayer, Titanium dioxide, Filtration;

Received: 15.10.2017, Revised: 15.12.2017, Accepted: 30.02.2018, and Online: 20.03.2018;

DOI: 10.30967/ijcrset.1.S1.2018.154-159

Selection and/or Peer-review under responsibility of Advanced Materials Characterization Techniques

(AMCT 2017), Malaysia.

1. INTRODUCTION

Water pollution was an increasing problem over the last few years. This is because of increasing in human population and increasing industrial activities. The progress of textiles, leather, surface treatment, mining, automotive and general chemical process industries lead to increase the concentration of colorant and dangerous ions of heavy metals not only in the wastewaters but even in drinking ones [1]. It can be quickly passed along the food chain and can cause various problems. Meanwhile, dyeing wastewater from the textile industry contains large amounts of dyestuff together with significant amounts of suspended solids, salts and trace metals. This dyeing wastewater can cause serious environmental problems due to its high color, large amount of suspended solids and high chemical oxygen demand. The best ways to solve this problem is by using the materials such as membrane filtration that can separate waste and water, and be reused for other benefits. Ceramic membrane can be designed in single or multilayers structure.

In multilayer ceramic membrane (MLCM), alumina normally used as support due to excellence mechanical and chemical properties. Ceramic membranes normally have an asymmetrical structure composed of at least two, mostly three, different porosity levels [2]. In order to reduce the surface roughness, a mesoporous has been applied first before applying the active micro porous top layer. The macro porous support ensures the mechanical resistance of the nano filtration process. These elements are grouped together in housings and these membrane modules can withstand high temperatures, extreme acidity or alkalinity and high operating

UR Publishers | All Rights Reserved

pressures that will make it suitable for many applications where polymeric and other inorganic membranes cannot be used. The development of such multilayer configuration includes, shaping of an appropriate support material, formation of mesoporous interlayers, and microporous top layer. Alumina, titania, zirconia or silica are considered as the main ceramic materials for the formation of the multi-layer structures [3]. Ceramic membrane permeability depends primarily on its porosity, pore tortuosity and morphology.

The effectiveness of the membrane is influenced by its structural properties for separation during the filtration process and it can be controlled during the fabrication of the membrane. The function of MLCM can be enhance by incorporating TiO_2 as top layer. TiO_2 layer will act as organic pollution degradation by photocatalytic action in presence of light and give advantage over conventional filtration membrane. The aim of this research was to prepare and characterize the multi-layer ceramic membrane for water and wastewater filtration by using of TiO_2 as top layer. The effect of different concentration of TiO_2 toward physical and morphological structure of MLCM will be investigated in this study.

2. MATERIALS AND METHODS

2.1 Support layer

Commercial ready mixed porcelain cake which is supply by Abbe Bay Sdn. Bhd. was used in this research. Porcelain cake was grind into powder and added with appropriate amount of water to form dough and shape to tubular form by using the extrusion method. The sample then dried at room temperature for 24 hours to ensure homogenous drying before heated in oven for 70 °C for another 24 hours. Samples were sintered at 900 °C for 2 hours holding time to produce tubular alumina support.

2.2 Interlayer Membrane

An intermediate layer was coated on the support layer in order to increase filtration ability. The powder suspension technique was being used to prepare the alumina (Al_2O_3) intermediate layer. A deflocculated suspension of alumina can be obtained by mixing the alumina powder, binder and dispersing agent (aqueous solution). The ratio of the alumina powder to water containing binder and dispersing agent is 30:70 wt.%. The sample was being prepared by using dip coating method. After the sample was dried at room temperature for one day, the sample was heated in oven for 70 °C to make sure the sample was totally dried before sintered at 1000 °C.

2.3 Top Layer

The preparation of top layer has being prepared by using pouring method with different concentration of TiO_2 (6-12 wt.%) in 100 ml of solution containing binder and dispersant. The thickness of the layer is control by pouring for 1 min on the top of intermediate layer, the remaining solution was discarded. Sample then dry at room temperature for 24 hours and in oven for 70 °C for another 24 hours before sintered at 1000 °C as 2 hours holding time. The MLCM then characterized for density and porosity using Archimedes principle and morphological observation using SEM.

3. RESULTS AND DISCUSSION

A good multilayer ceramic membrane was obtained without cracks for samples, example of sample produce at 6 and 12 wt.% of TiO_2 are shown in Fig 1. It is clearly seen a good bonding between support, intermediate and top layers.

Density and porosity of MLCM was determined using Archimedes principle. It was found that The density of MLCM was increased from 1.75 to 1.85 g/cm³ with increasing concentration of TiO₂ from 6 wt.% to 12 wt.%. as shown in Fig. 2(a). This is due increment in amount of TiO₂ which contributed to mass and better packing arrangement of particle in at higher concentration of TiO₂ [4]. As the density increase, the amount of porosity of MLCM was decreased from 35% to 25% as shown in Fig. 2(b).

The amount of porosity in MLCM will influence the filtration of the membrane. For better filtration, the pore size distribution of the multi-layer ceramic membrane must be larger and this makes the volume of water more collected at the highest porosity [5].




Fig. 1 Example of MLCM produces at (a) 6 wt.% and (b) 12 wt.% of TiO₂

🕞 UR Publishers | All Rights Reserved

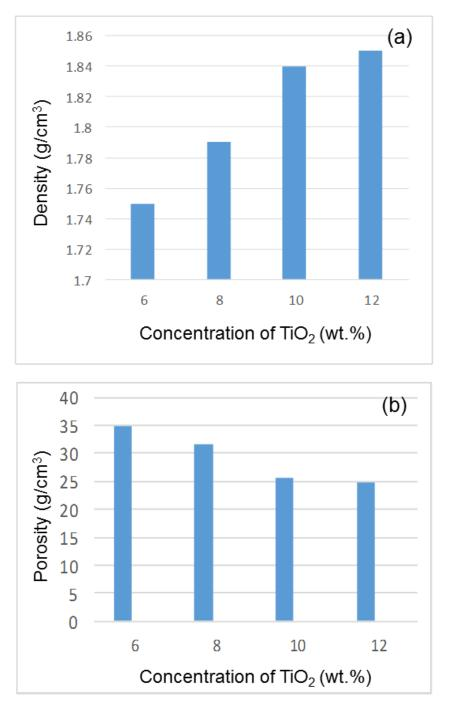


Fig. 2 (a) Density and (b) Porosity of MLCM at different concentration of TiO₂

Fig. 3 shows the morphology of fracture surface of MLCM. It can be seen the good bonding between layers was obtained without cracks. The thickness of the top layer was found increase with increasing concentration of TiO₂. At 6 wt.% TiO₂ the thickness of top layer was around 20.6-20.7 μ m, compared to 41.0-56.2 μ m for 12 wt.% TiO₂. The required thickness for membrane are normally between 1-50 μ m [6]. The thickness of the

layer can be controlled by the percentage of the powder added to the suspension and the coating time. The pore size of MLCM with 6 wt.% was larger (20-200 μ m) compared to 12 wt.% TiO₂ which is around 30-70 μ m. As previously describe, higher concentration of TiO₂ produce better particle packing and also reduce the pore sizes and pore volume.




Fig. 3 Morphology of MLCM (a) 6 wt.% TiO₂ and (b) 12 wt.% TiO₂

4. SUMMARY

MLCM was successfully produced without any crack between its interlayer. Increasing the concentration of TiO_2 give better particles packing and increase the density of MLCM. 12 wt.% TiO_2 produce smaller pore size and amount of porosity which is suitable for filtration under high pressure in the future study.

ACKNOWLEDGEMENTS

The authors wish to express their acknowledgement to Universiti Malaysia Terengganu for financial support under Niche Research Grant Scheme (NGRS 53131/27).

REFERENCES

- [1] M. Mulder. Basic Principles of Membrane Technology, 2nd ed., Kluwer, Dordrecht, (1996).
- [2] S. Khemakhem, A. Larbot, R.B. Amar, New ceramic microfiltration membranes from Tunisian natural materials: application for the cuttlefish effluents treatment, Ceram. Int., 35 (2009) 55-61.
- [3] J. Luyten, J. Cooymans, C. Smolders, S. Vercauteren, E.F. Vansart, R. Leysen, Shaping of multilayer ceramic membranes by dip coating, J. Eur. Ceram. Soc., 17 (1997) 273-279.

- [4] F.T. Owoeye, A.P. Azodo, S.B. Udo, Performance evaluation of ceramics microfiltration membrane for water treatment, J. Mech. Eng. Sci., 7 (2014) 1115-1126.
- [5] R.S. De Lange, J.H. Hekkink, K. Keizer, J. Burggraaf, Formation and characterization of supported microporous ceramic membranes prepared by sol-gel modification techniques, J. Membr. Sci., 99 (1995) 57-75.
- [6] T. Gestel, C.V. Vandecasteele, C.A. Buekenhoudt, C. Dotremont, J. Luyten, R. Leysen, G. Maes, Alumina and titania multilayer membranes for nanofiltration:preparation, characterization and chemical stability, J. Membr. Sci., 207 (2002) 73-89.